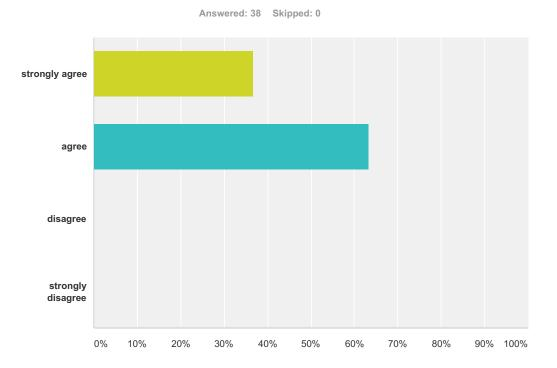
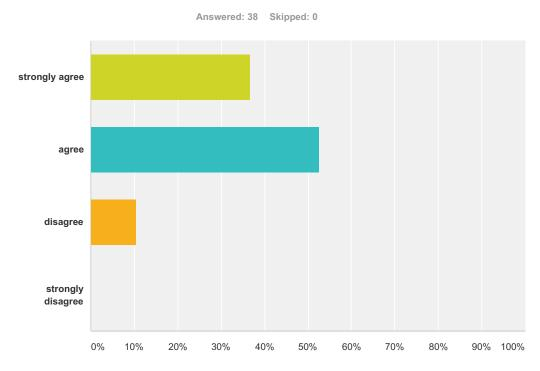
#### Q1 For each of the statements below, please tick the box which best reflects your views in relation to Llantwit Major School.Overall I am satisfied with the school.



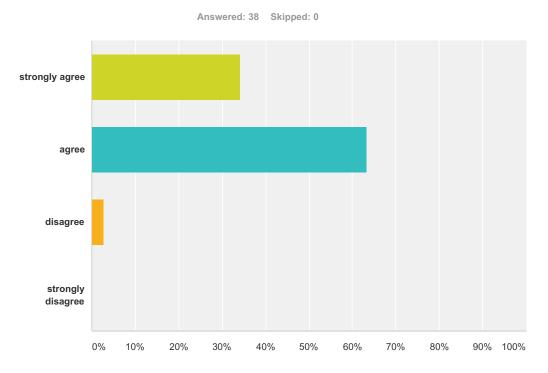
Answer Choices	Responses	
strongly agree	36.84%	14
agree	63.16%	24
disagree	0.00%	0
strongly disagree	0.00%	0
Fotal		38



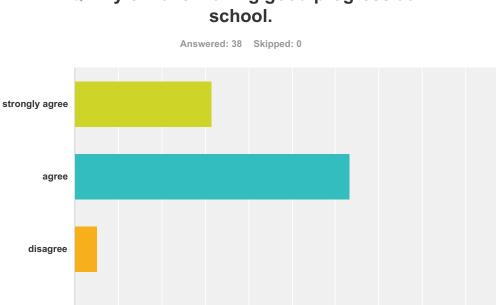
### Q2 My child likes this school.

Answer Choices	Responses	
strongly agree	36.84%	14
agree	52.63%	20
disagree	10.53%	4
strongly disagree	0.00%	0
Total		38

# Q3 My child was helped to settle in well when he or she started at the school.



Answer Choices	Responses	
strongly agree	34.21%	13
agree	63.16%	24
disagree	2.63%	1
strongly disagree	0.00%	0
Total		38



## Q4 My child is making good progress at

Answer Choices	Responses	
strongly agree	31.58%	12
agree	63.16%	24
disagree	5.26%	2
strongly disagree	0.00%	0
Total		38

40%

50%

60%

70%

80%

90% 100%

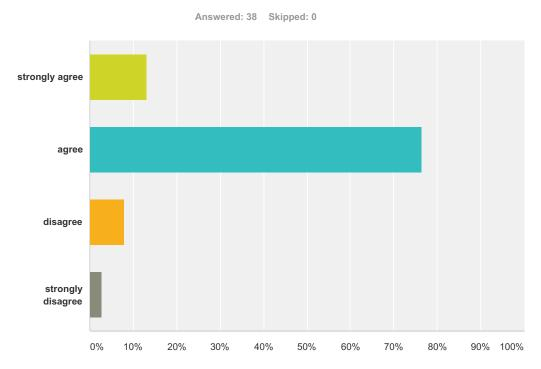
strongly disagree

0%

10%

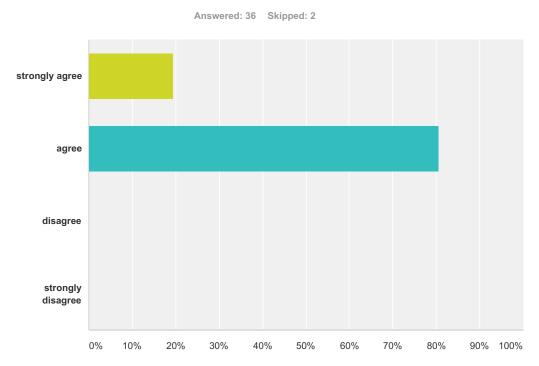
20%

30%



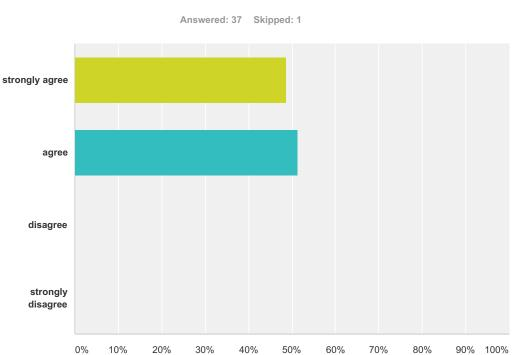
### Q5 Pupils behave well in school.

Answer Choices	Responses	
strongly agree	13.16%	5
agree	76.32%	29
disagree	7.89%	3
strongly disagree	2.63%	1
Total		38



#### Q6 The teaching is good.

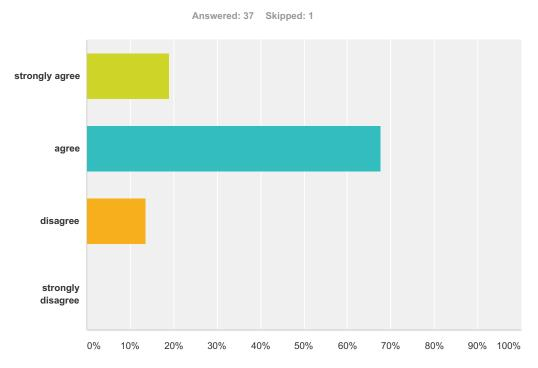
Answer Choices	Responses	
strongly agree	19.44%	7
agree	80.56%	29
disagree	0.00%	0
strongly disagree	0.00%	0
Total		36



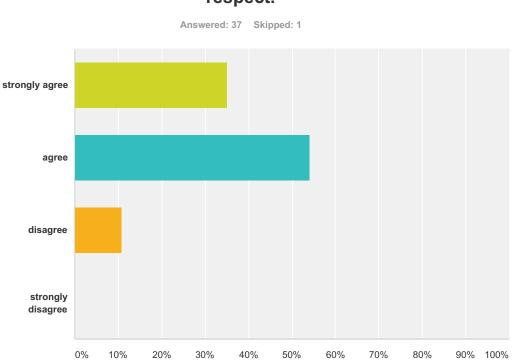
### Q7 Staff expect my child to work hard and do his or her best.

Answer Choices	Responses
strongly agree	<b>48.65%</b> 18
agree	<b>51.35%</b> 19
disagree	<b>0.00%</b> 0
strongly disagree	0.00% 0
Total	37

#### Q8 The homework that is given builds well on what my child learns in school.

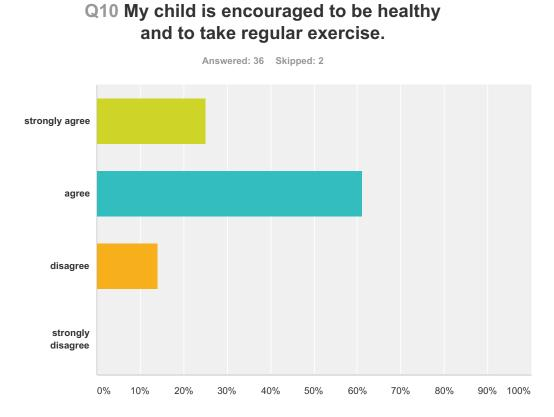


Answer Choices	Responses	
strongly agree	18.92%	7
agree	67.57%	25
disagree	13.51%	5
strongly disagree	0.00%	0
Total		37



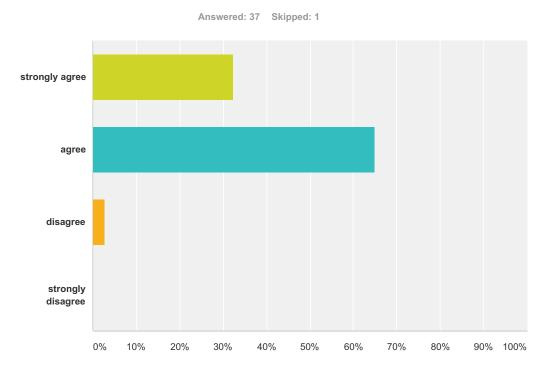
<b>Q</b> 9	Staff	treat	all	children	fairly	and	with
			r	espect.			

Answer Choices	Responses	
strongly agree	35.14%	13
agree	54.05%	20
disagree	10.81%	4
strongly disagree	0.00%	0
Total		37



Answer Choices	Responses
strongly agree	<b>25.00%</b> 9
agree	<b>61.11%</b> 22
disagree	<b>13.89%</b> 5
strongly disagree	0.00% 0
Total	36

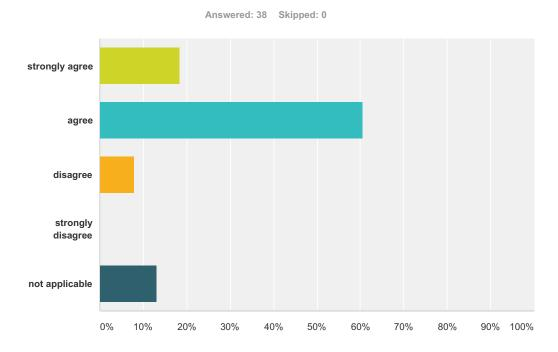
#### 10 / 20



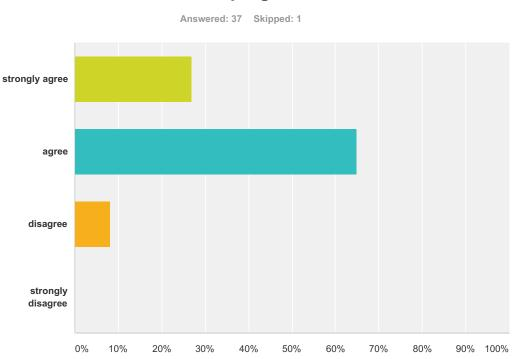
Q11	Мy	child	is	safe	at	school.
-----	----	-------	----	------	----	---------

Answer Choices	Response	es
strongly agree	32.43%	12
agree	64.86%	24
disagree	2.70%	1
strongly disagree	0.00%	0
Total		37

#### Q12 My child receives appropriate additional support in relation to any particular individual needs.



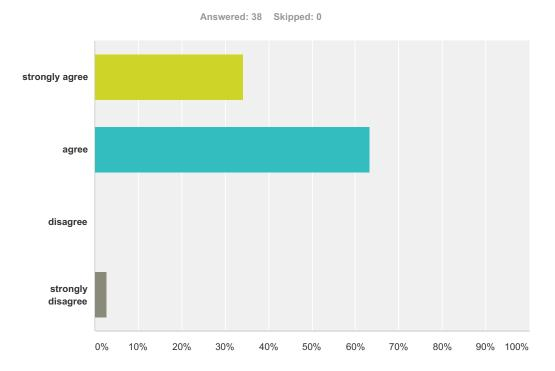
Answer Choices	Responses	
strongly agree	18.42%	7
agree	60.53%	23
disagree	7.89%	3
strongly disagree	0.00%	0
not applicable	13.16%	5
Total		38



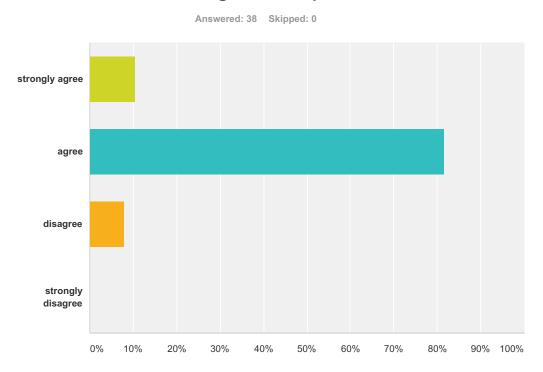
## Q13 I am kept well informed about my child's progress.

Answer Choices	Responses	
strongly agree	27.03%	10
agree	64.86%	24
disagree	8.11%	3
strongly disagree	0.00%	0
Total		37

#### Q14 I feel comfortable about approaching the school with questions, suggestions or a problem.



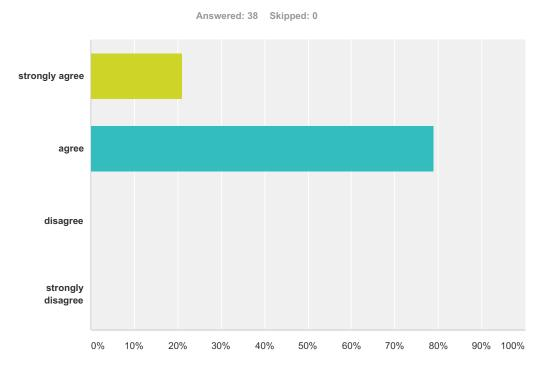
Answer Choices	Responses
strongly agree	<b>34.21%</b> 13
agree	<b>63.16%</b> 24
disagree	<b>0.00%</b> 0
strongly disagree	<b>2.63%</b> 1
Total	38



### Q15 I understand the school's procedure for dealing with complaints.

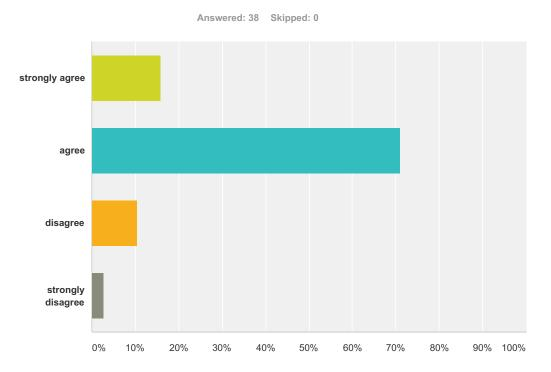
Answer Choices	Responses	
strongly agree	10.53%	4
agree	81.58%	31
disagree	7.89%	3
strongly disagree	0.00%	0
Total		38

## Q16 The school helps my child to become more mature and take on responsibility.

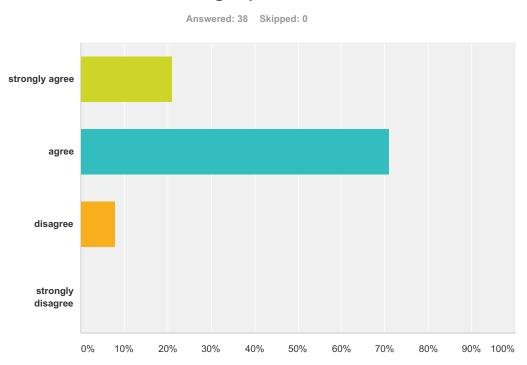


Answer Choices	Responses	
strongly agree	21.05%	8
agree	78.95%	30
disagree	0.00%	0
strongly disagree	0.00%	0
Total		38

#### Q17 My child is well prepared for moving on to the next school or college or into employment.

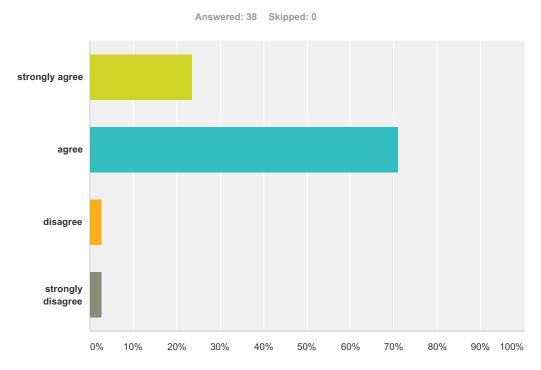


Answer Choices	Responses	
strongly agree	15.79%	6
agree	71.05%	27
disagree	10.53%	4
strongly disagree	2.63%	1
Total		38



# Q18 There is a good range of activities including trips or visits.

Answer Choices	Responses	
strongly agree	21.05%	8
agree	71.05%	27
disagree	7.89%	3
strongly disagree	0.00%	0
Total		38



#### Q19 The school is well run.

Answer Choices	Responses	
strongly agree	23.68%	9
agree	71.05%	27
disagree	2.63%	1
strongly disagree	2.63%	1
Total		38

# Q20 Please provide any additional views or comments in the space provided below:

Answered: 0 Skipped: 38